

Daily Derivatives & Market Report

CONTENTS

Page No.	Particulars
2	Market Summary
3	Nifty Futures – Derivatives Snap
4	Bank Nifty Futures – Derivatives Snap
5	Activity in Nifty Options
6	What do Nifty Technical suggest
7	Derivative Analysis
8	Disclaimer

Index Trend Analysis

Pivot(Daily)	Close	S2	S1	Pivot	R1	R2	Daily	Weekly	Monthly
Nifty	9197	8884	9041	9322	9478	9759	Sell	Sell	Neutral
Sensex	31390	30096	30743	31923	32570	33750	Sell	Sell	Neutral
Nifty Futures	9096	8725	8910	9240	9426	9755	Sell	Sell	Neutral
Bank Nifty	23101	22329	22715	23395	23781	24460	Sell	Sell	Neutral
CNX IT	12451	11905	12178	12628	12902	13352	Sell	Sell	Neutral
CNX Midcap	13695	13324	13510	13845	14030	14365	Sell	Sell	Sell
CNX Small Cap	4419	4318	4369	4451	4501	4584	Sell	Sell	Sell

Monday, March 16, 2020



Market Summary

Domestic Indices	Close	Points	% Chg
SENSEX	31390.07	-2713	-7.96
NIFTY	9197.40	-757.80	-7.61
MIDCAP	11888.61	-750.13	-5.94
SMLCAP	11095.19	-666.03	-5.66
BSEFMC	9255.66	-555.96	-5.68
AUTO	13166.56	-793.65	-5.69
POWER	1449.80	-101.35	-6.53
REALTY	1645.49	-147.46	-8.22
BSE IT	12255.27	-1040	-7.82
BANKEX	26474.02	-2416	-8.36
OILGAS	10244.89	-593.86	-5.48
METAL	6347.36	-651.14	-9.30

		Pre.	%
Currency Futures	Close	Pts	Chg
27-Mar-20 USD-INR	74.44	0.31	0.42
27-Mar-20 EUR-INR	83.10	0.40	0.48
27-Mar-20 GBP-INR	91.60	-1.56	-1.68
27-Mar-20 JPY- INR	70.24	0.61	0.88

Advance/ Decline	Adv	Dec	Un Ch.
NSE	308	1631	86
BSE	411	2047	160

FII/DII Capital Mkt*	Buy	Sell	Net
FII	6909	10719	(3810)
DII	43906	8198	5584

^{*}NOTE: - FII AND DII data figure is provisional

Market Commentary

Bears made a strong comeback over the Dalal Street on Monday, with the Sensex and Nifty ending the session lower by around 8 percent each. The start of the day was weak, amid CRISIL's report that credit pressures have intensified on India Inc as the coronavirus spread deepens in India and across the globe. It warned that Airlines, hotels, malls, multiplexes and restaurants will be the worst hit businesses. Traders also got worried, with a report that foreign portfolio investors (FPIs) have withdrawn a whopping Rs 37,976 crore on a net basis from the Indian markets in March so far amid the coronavirus pandemic triggering fears of a global recession.

Weakness persisted over key equity markets throughout the trading day, even after India's Wholesale price index (WPI) inflation eased sharply to 2.26 percent for the month of February, 2020 as compared to 3.1 percent for the previous month and 2.93 percent during the corresponding month of the previous year. Market participants overlooked the Commerce Ministry's data report showing that India's exports rose for the first time in seven months in February growing by 2.91 percent to \$27.65 billion. Besides, imports too grew by 2.48 percent to \$37.5 billion, leaving a trade deficit of \$9.85 billion as against \$9.72 billion in February 2019.

Market Turnover & FII Derivative Data

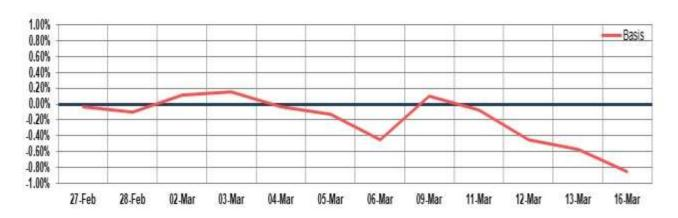
Market TO	Current	Previous	Net%
BSE CASH	2667	4101	(35)
NSE CASH	50240	65782	(24)
NSE FO	645831	807417	(20)

FII Derivatives	Buy	Sell	Net
Ind. Futures	9795.93	9141.44	654
Ind. Options	176210	174436	(1302)
Stk. Futures	21653	21305	(1109)
Stk. Options	2114.04	2014.79	99



Nifty Futures



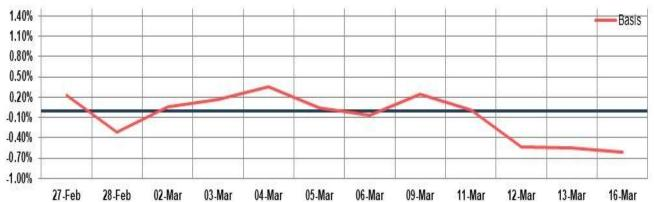


Monday, March 16, 2020



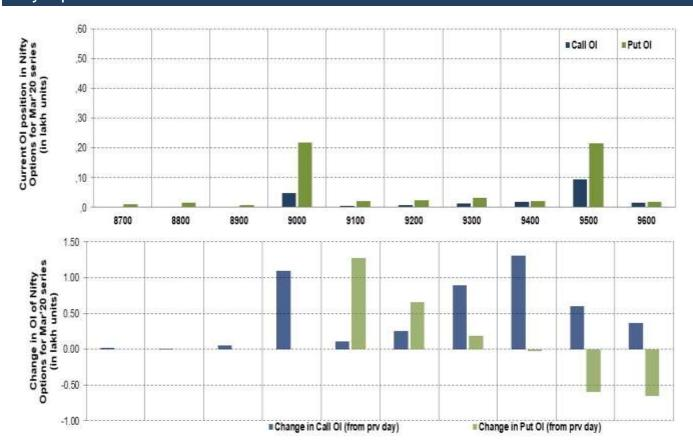
Bank Nifty Futures







Nifty Options



Note – Change in OI of Nifty Options refers to change from previous trading day Source-NSE, SIHL Derivatives Research (Institutional Equities)

- → Among Nifty calls 9,500SP from the Feb month expiry was the most active call with an addition of 0.10 million in open interest.
- → Among Nifty puts 9,000P from the Feb month expiry was the most active put with a reduction of 0.01million open interests.
- → The maximum OI outstanding for Calls was at 9,500 SP (0.94mn) and that for Puts was at 9,000 SP (2.20mn)



Nifty Technical & Indices Levels



Nifty Cash prices have settled at 9197.40 down by 7.61 percent from the previous close. On the upper side it has resistance of 9330 and 9520 levels, while lower side it has support of 8900 and 8600 levels. Intraday traders should be cautious and take position accordingly.



Disclaimer:

The Information provided by SMS or in newsletter or in any document has been prepared by Shah Investor's Home Ltd (SIHL). The Information provided by SMS or in newsletter does not constitute an offer or solicitation for the purchase or sale of any financial instrument or as an official confirmation of any transaction. The information contained herein is from publicly available data or other sources believed to be reliable, but we do not represent that it is accurate or complete and it should not be relied on as such. SIHL or any of its affiliates/ group companies shall not be in any way responsible for any loss or damage that may arise to any person from any inadvertent error in the information contained in this report or SMS. This Information provided by SMS, reports or in newsletter is provided for assistance only and is not intended to be and must not alone be taken as the basis for an investment decision. The user assumes the entire risk of any use made of this information. Each recipient of this Information provided by SMS, report or in newsletter should make such investigation as it deems necessary to arrive at an independent evaluation of an investment in the securities of companies referred to in this information provided by SMS, report or in newsletter (including the merits and risks involved), and should consult his own advisors to determine the merits and risks of such investment. The investment discussed or views expressed may not be suitable for all investors. This information is strictly confidential and is being furnished to you solely for your information.

The information should not be reproduced or redistributed or passed on directly or indirectly in any form to any other person or published, copied, in whole or in part, for any purpose. The information provided by report or SMS is not directed or intended for distribution to, or use by, any person or entity who is a citizen or resident of or located in any locality, state, country or other jurisdiction, where such distribution, publication, availability or use would be contrary to law, regulation or which would subject SIHL and affiliates/ group companies to any registration or licensing requirements within such jurisdiction. The distribution of this Information provided by SMS or in newsletter in certain jurisdictions may be restricted by law, and persons in whose possession this Information provided by SMS or in newsletter comes, should inform themselves about and observe, any such restrictions. The information given or Information provided by SMS, report or in newsletter is as of the date of the issue date of report or the date on which SMS provided and there can be no assurance that future results or events will be consistent with this information. This information is subject to change without any prior notice. SIHL reserves the right to make modifications and alterations to this statement as may be required from time to time. However, SIHL is under no obligation to update or keep the information current.

Nevertheless, SIHL is committed to providing independent and transparent recommendation to its client and would be happy to provide any information in response to specific client queries. Neither SIHL nor any of its affiliates, group companies, directors, employees, agents or representatives shall be liable for any damages whether direct, indirect, special or consequential including lost revenue or lost profits that may arise from or in connection with the use of the information. Past performance is not necessarily a guide to future performance. The disclosures of interest statements incorporated in the Information provided by SMS, report or in newsletter are provided solely to enhance the transparency and should not be treated as endorsement of the views expressed in the report. The analyst for this report certifies that all of the views expressed in this report accurately reflect his or her personal views about the subject company or companies and its or their securities, and no part of his or her compensation was, is or will be, directly or indirectly related to specific recommendations or views expressed in this report.

About Us:

Shah Investor's Home Ltd (SIHL) is an ISO 9001:2008 Certified financial Services Company established in 1994 at Ahmadabad, Gujarat. Customer satisfaction is guaranteed through our diversified product portfolio, professional management and customer first attitude. SIHL was the first broking house in Gujarat with membership in National Securities Depository Ltd (NSDL) and was the first broking name providing services in NSE F&O in Ahmedabad. Today, SIHL ranks among the top most players in Gujarat in retail stock broking area with 45 branches, 350 franchisee across India and providing service to more than 1,25,000 clients.